## This file was downloaded from the American Curriculum website





## System Solar The about Worksheet الملف

<u>Almanahj Website</u>  $\rightarrow$  <u>American curriculum</u>  $\rightarrow$  <u>6th Grade</u>  $\rightarrow$  <u>Geology</u>  $\rightarrow$  <u>Term 1</u>  $\rightarrow$  <u>The file</u>

More files for 6th Grade, Subject Geology, Term 1		
Worksheet about Earth's Resources	1	
Worksheet about Earth's Weather	2	
Worksheet about Convection on Earth	3	
Worksheet about Geology	4	

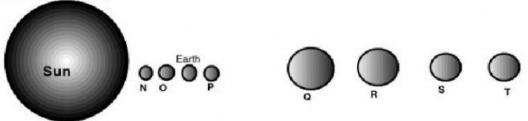
## REVISION WORKSHEET-11



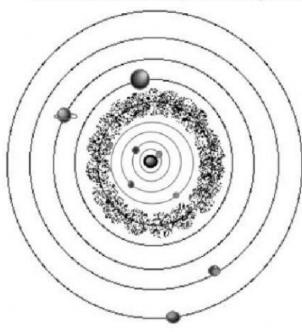
		heir understanding about Ea
ovement and space		
	reat big space that includes	EVERYTHING. That space is
called: a. ou	ur country —	- c our Universe
b. o	ur continent —	<ul> <li>d. our Solar System</li> </ul>
2. We live on Earth wh	nich is a	
—— а. а	planet —	— c a galaxy
b. a	star —	d. a universe
3. Earth is part of		
a. the Solar S	ystem	
b. the Universe	е	
c. both the So	lar System and the Univers	е
4. Classify the following	ing as Matter or Energy. F	Remember matter is the stuff the
		Remember matter is the stuff the hings (matter) move or change.
Universe is made of an	nd <b>energy</b> is what makes the	hings (matter) move or change.
Universe is made of an	nd energy is what makes the	hings (matter) move or change.  Electricity
Universe is made of an Planets Animals	nd energy is what makes the Air Plants	hings (matter) move or change.  Electricity  Wood
Universe is made of an Planets Animals Heat	Air Plants Water	hings (matter) move or change.  Electricity  Wood  Iron
Universe is made of an Planets Animals Heat Rocks	Air Plants Water	Electricity  Wood  Iron  Rubber
Planets Animals Heat Rocks Light	Air Plants Water	hings (matter) move or change.  Electricity  Wood  Iron
Planets Animals Heat Rocks Light  MATTER	Air Plants Water Plastic	Electricity  Wood  Iron  Rubber
Planets Animals Heat Rocks Light  MATTER	Air Plants Water	Electricity  Wood  Iron  Rubber

	ar system is the Sun The Milky Way
	olve (move) around a star such as our Sun.
7 We say the planets revolve or a. rotate b. orbit	c. jump d. drive
planets in our solar system or their	not accurately represent the sizes of the distances from the Sun, it does show them ame of each planet beside each letter.
Earth, Uranus, Mercury, Pluto, Jupiter, Mars, Venus, Neptune, Saturn	a
venus, Neptune, Saturn	c. ———
My	<b>⟨</b> d
b. a. 3	£ e. ———
	f
d 🚳	g
e. (28)	h
1. Q S 3	i

- 9.. All these planets
  - a. are made of rock
  - b. give off light and heat
- c. revolve around the Sun
- d. stay in a line as they move
- 10.. The planet closest to the Sun is
  - a. Mercury
- b. Venus
- c. Mars
- d. Jupiter
- 11.. The planet between Jupiter and and Uranus is
  - a. Earth
- b. Saturn
- c. Neptune
- d. Mars
- 12.. Use the diagram below of the Sun and the planets in the Solar System to answer questions

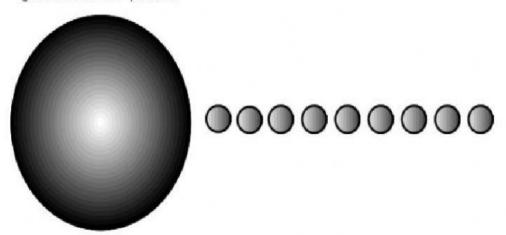


- 13.. in this diagram of the Sun and the planets in the Solar System, which planet would the letter P represent?
  - a. Mercury
- b. Venus
- c. Mars
- d. Jupiter
- 14.. in this diagram of the Sun and planets in the Solar System, which planet would the letter S represent?
  - a. Mars.
- b. Saturn
- c. Uranus
- d. Neptune
- 15. Below is a drawing of the Sun and the planets in the Solar System.. Put a T in the blank if the statement describes something that is correct about this model and an F if the statement says something that is incorrect about the model




- \_\_\_\_a. all the main planets in the Solar System are shown. (Pluto is considered a dwarf planet, not a main planet)
- \_\_\_\_b. the size of the Sun relative to the planets.
- \_\_\_\_c. the planets are shown in the correct order
- \_\_\_\_d. the relative distance between the planets
- \_\_\_\_e. where the asteroid belt is shown
- \_\_\_\_f. the planets in their orbits are usually lined up as shown

Myra made a model of the Solar System using a large beach ball for the Sun and golf balls for the planets.



- 16. How could Myra improve her model?
  - a. Use larger spheres to represent the larger planets, like the gas giants
  - Adjust the space between the spheres to better represent the distance between the planets
  - c. Make the sun much smaller relative to the planets.
  - d. Both a and b.



- 17. Improve this model of the solar system shown above by placing the word "should" or "should not" in the blank beside each of the following statements
  - \_\_\_a. the planets should/should not be different sizes as shown here.
  - \_\_\_\_b. the planets **should/should not** all be lined up in a straight line coming out from the sun
  - \_\_\_\_c. Jupiter, Saturn, Neptune, Uranus and Pluto **should/should not** be spaced much further apart than shown in this model.
  - \_\_\_\_d. Mercury, Venus, Earth and Mars should/should not be fairly close to one another compared to the other planets
  - \_\_\_e. Uranus and Neptune should/should not be shown as very far apart.